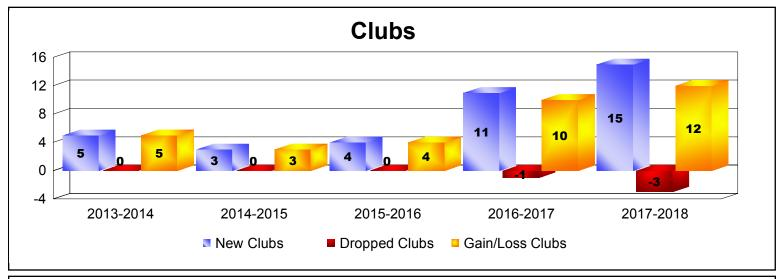
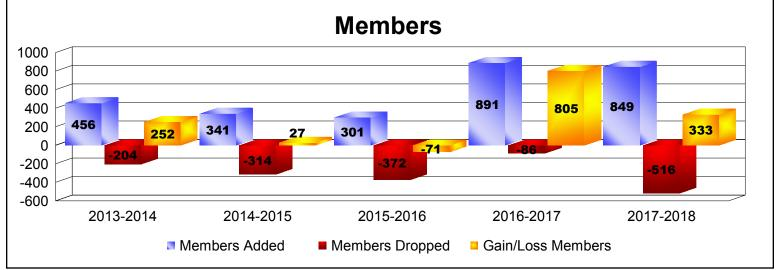
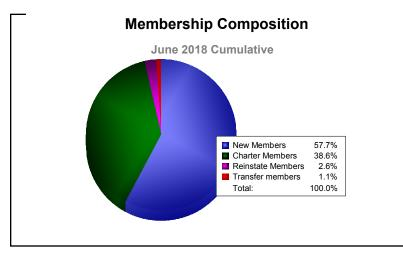
District 320 G

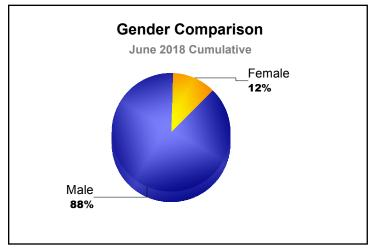
As of June 2018 Cumulative

Year	New Clubs	Dropped Clubs	Gain/ Loss Clubs	New Members	Charter Members	Reinstate Members	Transfer Members	Total Member Added	Total Members Dropped	Gain/ Loss Members
2013-2014	5	0	5	256	163	36	1	456	-204	252
2014-2015	3	0	3	247	88	4	2	341	-314	27
2015-2016	4	0	4	190	106	5	0	301	-372	-71
2016-2017	11	-1	10	601	272	18	0	891	-86	805
2017-2018	15	-3	12	490	328	22	9	849	-516	333
Average	8	-1	7	357	191	17	2	568	-298	269









MBR0065 Page 1 of 1 8/27/2018 9:25:43AM